

Community Health Needs Assessment September 2019



# **Contents**

Introduction	1
Acknowledgements	1
Summary of Community Health Needs Assessments	1
General Description of the Hospital	2
Community Served by the Hospital	3
Defined Community	3
Community Characteristics	3
Community Population and Demographics	3
Socioeconomic Characteristics of the Community	4
Health Status of the Community	6
Health Outcomes and Factors	7
Health Care Resources	11
Acute Care Hospitals	11
Other Health Care Resources	11
Medical Center Market Share	11
Key Interviewees	12
Methodology	13
Key Interviewee Interview Results	13
Evaluation of Response to 2016 Community Health Needs Assessment	14
Identification and Prioritization of Health Needs	15
Appendices	
Key Interviewee Questionnaire	A
Sources	В



#### Introduction

Every three years, tax-exempt hospitals are required to assess the health needs of their communities and adopt implementation strategies to address significant identified needs. These requirements are imposed by federal law and include, in part:

- Conducting a community health needs assessment every three years.
- Adopting an implementation strategy to meet the significant community health needs identified through the assessment.
- In each subsequent assessment, evaluating the impact of previous implementation strategies on identified needs.

The community health needs assessment must take into account input from persons who represent the broad interest of the community served by the hospital facility, including at least one state or local public health official and members of medically underserved, low-income and minority populations within the community. The hospital facility must make the community health needs assessment widely available to the public.

This community health needs assessment is intended to document CrossRidge Community Hospital's compliance with these requirements. Health needs of the community have been identified so that CrossRidge Community Hospital (the Hospital) may adopt an implementation strategy to address specific needs of the community.

#### The process involved:

- A comprehensive evaluation of the implementation strategy that was developed as a result of the initial community health needs assessment conducted in 2016.
- Collection and analysis of a large range of data, including demographic, socioeconomic and health statistics, health care resources and patient use rates.
- Interviews with key interviewees who represent a) broad interests of the community, b) populations of need or c) persons with specialized knowledge in public health.

This document is a summary of all the available evidence collected during the community health needs assessments required by the IRS during tax year 2019. It will serve as a compliance document as well as a resource until the next assessment cycle.

# **Acknowledgements**

The community health assessment research team would like to thank all those who contributed to the community health assessment described herein. We are grateful for the many key informants that gave their time and expertise to inform both the direction and outcomes of the study. We greatly appreciate the contribution of their stories.

# Summary of Community Health Needs Assessments

The purpose of community health needs assessments is to identify and understand the unique health needs of the community served by the Hospital and to document compliance with new federal regulations pursuant to the *Patient Protection and Affordable Care Act*.



The Hospital engaged **BKD**, **LLP** to conduct a formal community health needs assessment. **BKD**, **LLP** is one of the largest CPA and advisory firms in the United States, with approximately 2,700 partners and employees in 40 offices across 18 states. BKD serves more than 4,000 health care entities across the country. The community health needs assessment was conducted from May 2019 through September 2019.

Based on current regulations and other guidance from the U.S. Treasury Department and the IRS, the following steps were conducted as part of the Hospital's community health needs assessment:

- An evaluation of the impact of actions taken to address the significant health needs identified in the 2019 community health needs assessment was completed to understand the effectiveness of the Hospital current strategies and programs. This evaluation is included at Page 14.
- Population demographics and socioeconomic characteristics of the community were gathered and reported utilizing various third parties. The timing of release of such publicly available information is not consistent among the various sources, so not all data tables refer to the same year. The health status of the community was then reviewed. Information on the leading causes of death and morbidity information was analyzed in conjunction with health outcomes and factors reported for the community by CountyHealthrankings.org. Health factors with significant opportunity for improvement are noted in the section entitled Health Status of the Community.
- An inventory of health care facilities and resources was prepared.
- Community input was provided through interviews of 26 stakeholders, including those with special knowledge of or expertise in public health, as well as those representing medically underserved, low-income or minority populations. Results and findings are described in the Key Interviewees portion of this report.
- Information gathered in the above steps was analyzed and reviewed to identify health issues of uninsured persons, low-income persons and the community as a whole. Health needs were then prioritized taking into account the perceived degree of influence the Hospital has to impact the need and the health needs impact on overall health for the community. Information gaps identified during the prioritization process have been reported.

# General Description of the Hospital

The Hospital is a not-for-profit organization located in Wynne, Arkansas. It has served the people of Wynne and the surrounding communities since 1952 and has been a wholly owned subsidiary of St. Bernards HealthCare, Inc. (SBHC) since 1999. The Hospital provides a wide range of services, including a 24-hour emergency department.

The Hospital is dedicated to teamwork and community involvement, sponsoring health fairs, support groups and other activities that make a positive difference in the health and safety of the community it serves. The Hospital is proud to provide excellent patient care, up-to-date technology, and a friendly, pleasant atmosphere to the community it serves.



# **Community Served by the Hospital**

The Hospital is located in Wynne, Arkansas, in Cross County. Wynne is approximately one hour south of Jonesboro, Arkansas, and one hour west of Memphis, Tennessee, the closest metropolitan areas. Wynne is approximately 15 miles from the nearest interstate highway.

# **Defined Community**

A community is defined as the geographic area from which a significant number of the patients utilizing hospital services reside. While the community health needs assessment considers other types of health care providers, the Hospital is the single largest provider of acute care services. For this reason, the utilization of hospital services provides the clearest definition of the community. For the purposes of this needs assessment, the community served by the Hospital has been determined to be Cross County.

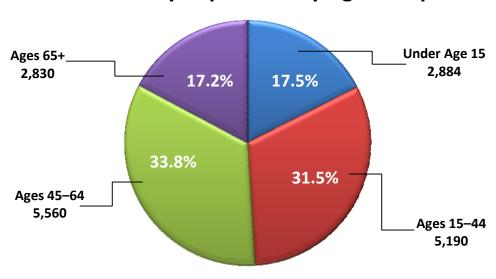
# **Community Characteristics**

# Community Population and Demographics

The community served by the Hospital is a rural area in northeast Arkansas. According to 2018 projections based on the most recent U.S. Census Bureau estimates, about 17,000 people live in Cross County.

The chart to the right shows the breakdown of the community's population by age group. According to the U.S. Census Bureau, about 51% of the community's population is over age 45. The percentage of the

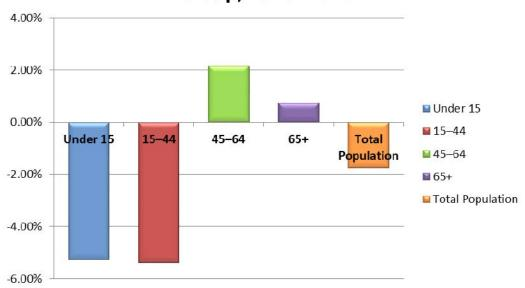
# **Community Population by Age Group**



community population age 45 and older is expected to increase over the next two years, as shown on the following chart. These age groups use more health services than any other; consequently, the Hospital could experience an increase in patient volume in the near future. However, the overall community population is expected to decrease, which might cause a decline in patient volume. Additionally, the percentage of the community population ages 44 and below is expected to decrease significantly over the next two years, which could contribute to difficulties in recruiting enough care providers to manage the aging population.



# Projected Change in Population by Age Group, 2018–2020



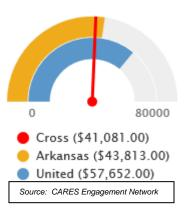
# Socioeconomic Characteristics of the Community

The socioeconomic characteristics of a geographic area influence the way residents access health care services and perceive the need for health care services within society. Factors such as educational attainment, poverty levels, unemployment rates and insurance coverage levels contribute significantly to the health status of a community.

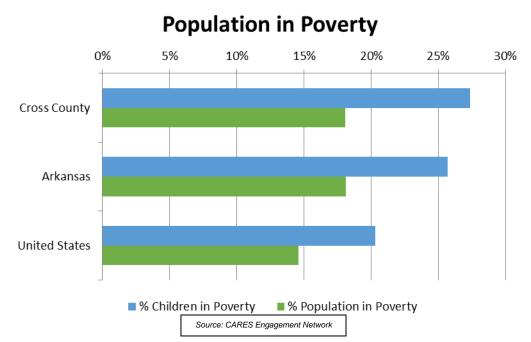
Educationally, the community served by the Hospital is ranking significantly lower than the state of Arkansas as a whole. About 14% of the population age 25 or older has obtained a Bachelor's degree or higher, compared to about 31% of the U.S. and 22% in Arkansas. Approximately 20% of the population age 25 or older does not have a high school diploma, compared to about 13% in the country as a whole. Lower levels of education have been linked to negative health outcomes, so the educational attainment of the community is relevant to the consideration of the health needs of the community.

The income levels of individuals within the community also have a significant effect on their ability to access health services. The average median household income in the Hospital's community is \$41,081, compared to \$43,813 for the state of Arkansas and \$57,652 for the United States. Lower than average household income suggests that many members of the community may have difficulty obtaining health care, especially preventative care. However, the levels of poverty are not much different from the rates in the state of Arkansas and the United States. The following chart shows the percentage of the communities' population living below the federal poverty line, with the percentage of children under age 18 shown separately. The specific health needs of low-income members of the community should be considered carefully throughout the preparation of this assessment.

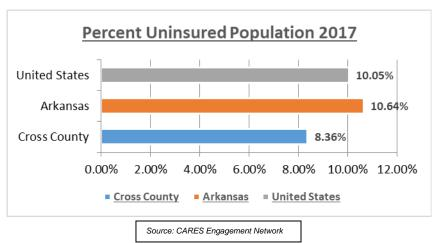
Median Household Income







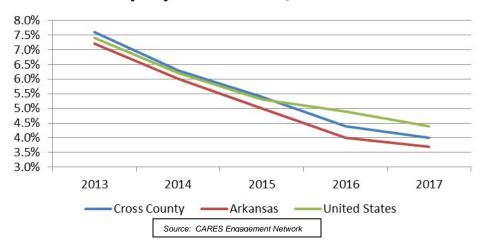
Some socioeconomic measures in the community have improved significantly since the publication of the 2016 community health needs assessment. One such measure is the percentage of the community that is without health insurance coverage. Effective January 1, 2014, the *Patient Protection and Affordable Care Act* expanded health coverage for many Americans. Arkansas expanded Medicaid eligibility and created a program that allows federal expansion funds to instead be used to subsidize premiums for private commercial insurance policies for low-income Arkansans. This program has had a significant effect on the patient mix of the Hospital. In 2013, before this program went in to effect, 16% of the Hospital's patient encounters were uninsured, while in 2019, that number dropped to only around 8%, representing a 50% decrease in uninsured patient encounters at the Hospital. The long-term impact of this growth in insurance coverage on health needs cannot yet be determined. In addition, continued support for this expansion at the state and federal level is not assured.





Another socioeconomic measure that has been improving steadily over the past several years is the unemployment rate. The following chart shows that the unemployment rate of the community has been dropping sharply over the past four years, along with those of the state of Arkansas and the United States. As the economy improves and more people find employment, the socioeconomic status of the community should be strengthened as access to health care is improved.

# **Unemployment Rates, 2013–2017**



# **Health Status of the Community**

This section of the assessment reviews the health status of Cross County residents, with comparisons to the state of Arkansas. As in the previous section, comparisons are provided with the state of Arkansas. This in-depth assessment of the mortality and morbidity data, health outcomes, health factors and mental health indicators of the county residents that make up the community will enable the Hospital to identify significant issues related to the health status of its residents.

Good health can be defined as a state of physical, mental and social well-being, rather than the absence of disease or infirmity. According to *Healthy People 2020*, the national health objectives released by the U.S. Department of Health and Human Services, individual health is closely linked to community health. Community health, which includes both the physical and social environment in which individuals live, work and play, is profoundly affected by the collective behaviors, attitudes and beliefs of everyone who lives in the community. Healthy people are among a community's most essential resources.

Numerous factors have a significant impact on an individual's health status: lifestyle and behavior, human biology, environmental and socioeconomic conditions, as well as access to adequate and appropriate health care and medical services.

Studies by the American Society of Internal Medicine conclude that up to 70% of an individual's health status is directly attributable to personal lifestyle decisions and attitudes. Persons who do not smoke, who drink in moderation (if at all), use automobile seat belts (car seats for infants and small children), maintain a nutritious low-fat, high-fiber diet, reduce excess stress in daily living and exercise regularly have a significantly greater potential of avoiding debilitating diseases, infirmities and premature death.



The interrelationship among lifestyle/behavior, personal health attitudes and poor health status is gaining recognition and acceptance by both the general public and health care providers. Some examples of lifestyle/behavior and related health care problems include the following:

Lifestyle	Impact on Health
Smoking	Lung cancer
	Cardiovascular disease
	Emphysema
	Chronic bronchitis
Alcohol/drug abuse	Cirrhosis of liver
č	Motor vehicle crashes
	Unintentional injuries
	Malnutrition
	Suicide
	Homicide
	Mental illness
Poor nutrition	Obesity
	Digestive disease
	Depression
Lack of exercise	Cardiovascular disease
Each of exercise	Depression
	Depression
Overstressed	Mental illness
	Alcohol/drug abuse
	Cardiovascular disease

#### Health Outcomes and Factors

An analysis of various health outcomes and factors for a particular community can, if improved, help make that community a healthier place to live, learn, work and play. A better understanding of the factors that affect the health of the community will assist with how to improve the community's habits, culture and environment. This portion of the community health needs assessment utilizes information from County Health Rankings, a key component of the Mobilizing Action Toward Community Health (MATCH) project, a collaboration between the Robert Wood Johnson Foundation and the University of Wisconsin Population Health Institute.

The County Health Rankings model is grounded in the belief that programs and policies implemented at the local, state and federal levels have an impact on the variety of factors that, in turn, determine the health outcomes for communities across the nation. The model provides a ranking method that ranks all 50 states and the counties within each state, based on the measurement of two types of health outcomes for each county: how long people live (mortality) and how healthy people feel (morbidity). These outcomes are the result of a collection of health factors and are influenced by programs and policies at the local, state and federal levels.



Counties in each of the 50 states are ranked according to summaries of a variety of health measures. Those having high ranks, e.g., 1 or 2, are considered to be the "healthiest." Counties are ranked relative to the health of other counties in the same state on the following summary measures:

- Health Outcomes rankings are based on an equal weighting of one length of life measure and four quality of life measures.
- Health Factors rankings are based on weighted scores of four types of factors:
  - o Health behaviors (nine measures)
  - o Clinical care (seven measures)
  - o Social and economic (nine measures)
  - o Physical environment (four measures)

A more detailed discussion about the ranking system, data sources and measures, data quality and calculating scores and ranks can be found at the website for County Health Rankings (www.countyhealthrankings.org).

As part of the analysis of the needs assessment for the community, the community counties will be used to compare the relative health status of the community to the state of Arkansas as well as to a national benchmark, if available. A better understanding of the factors that affect the health of the community will assist with how to improve the community's habits, culture and environment.

The following table, from County Health Rankings, summarizes the 2019 health outcomes and factors for Cross County. Measures underperforming the state average are highlighted in red.

Health Outcome/Factor	Cross County			National	
	Metric	Rank	Arkansas	Benchmark	
Health Outcomes		62			
Length of Life		63			
Premature death – Years of potential life lost before					
age 75 per 100,000 population (age-adjusted)	12,100		9,500	5,400	
Quality of Life		52			
Poor or fair health – Percent of adults reporting fair or					
poor health (age-adjusted)	23%		24%	12%	
Poor physical health days – Average number of	4.9		5.0	3.0	
Poor mental health days – Average number of					
mentally unhealthy days reported in past 30 days (age-					
adjusted)	4.9		5.2	3.1	
Low birthweight – Percent of live births with low					
birthweight (<2,500 grams)	11%		9%	6%	
Health Factors		55			



Health Outcome/Factor	Cross County			National
	Metric	Rank	Arkansas	Benchmark
Health Behaviors		61		
Adult smoking – Percent of adults who are current				
smokers	21%		24%	14%
Adult obesity – Percent of adults (age 20 and older)				
that reports a BMl greater than or equal to 30 kg/m2	37%		35%	26%
Food environment index – Index of factors that				
contribute to a healthy food environment, 0 (worst) to				
10 (best)	6.6		5.4	8.7
Physical inactivity - Percent of adults age 20 and over				
reporting no leisure-time physical activity	38%		31%	19%
Access to exercise opportunities – Percent				
population with adequate access to locations for				
physical activity	49%		65%	91%
Excessive drinking – Percent of adults that report				
binge or heavy drinking	13%		16%	13%
Alcohol-impaired driving deaths - Percent of driving				
deaths with alcohol involvement	31%		26%	13%
Sexually transmitted infections – Number of newly				
diagnosed chlamydia cases per 100K population	838.9		562.0	152.8
Teen birth rate – Number of births per 1,000 female				
population ages 15-19	51		41	14
Clinical Care		61		
Uninsured – Percent of population under age 65				
without health insurance	8%		9%	6%
Primary care physicians – Ratio of population to				
primary care physicians	2,430:1		1,500:1	1,050:1
Dentists – Ratio of population to dentists	2,110:1		2,180:1	1,260:1
Mental health providers – Ratio of population to				
mental health providers	2,410:1		460:1	310:1
Preventable hospital stays – Rate of hospital stays for	•			
ambulatory-care sensitive conditions per 100,000				
Medicare enrollees	7,218		5,075	2,765
Mammography screening – Percent of female	•			· ·
Medicare enrollees age 65-74 that received an annual				
mammographyscreening	26%		35%	49%
Flu vaccinations – Percent of fee-for-service Medicare				
enrollees that had an annual flu vaccination	39%		44%	52%



Health Outcome/Factor	Cross County			National
	Metric	Rank	Arkansas	Benchmark
Social and Economic Factors		41		
High school graduation – Percent of ninth grade				
cohort that graduates in 4 years	92%		88%	96%
Some college – Percent of adults ages 25–44 years				
with some post-secondary education	42%		57%	73%
Unemployment – Percent of population ages 16 and				
older unemployed but seeking work	4.0%		3.7%	2.9%
Children in poverty – Percent of children under age 18				
in poverty	29%		23%	11%
Income inequality – Ratio of household income at the				
80th percentile to income at the 20th percentile	4.6		4.8	3.7
Children in single-parent households – Percent of				
children that live in a household headed by a single				
parent	36%		36%	20%
Social associations – Number of membership				
associations per 10,000 population	15.8		12.1	21.9
Violent crime – Number of reported violent crime				
offenses per 100,000 population	664		516	63
Injury deaths – Number of deaths due to injury per				
100,000 population	94		81	57
Physical Environment		16		
Air pollution-particulate matter days – Average daily				
density of fine particulate matter in micrograms per				
cubic meter (PM2.5)	10.2		10.0	6.1
Severe housing problems - Percent of households				
with at least 1 of 4 housing problems: overcrowding,				
high housing costs, lack of kitchen facilities, or lack of				
plumbing facilities	14%		15%	9%
Driving alone to work - Percent of the workforce that				
drives alone to work	80%		83%	72%
Long commute driving alone – Among workers who				
commute in their car alone, the percentage that				
commute more than 30 minutes	30%		26%	15%

Based on this data, it is apparent that Cross County has significant room for improvement. The areas where Cross County falls in the lower 50th percentile of the 75 counties in Arkansas are as follows:

- Health Factors, overall (ranked 55th, was ranked 51st at the time of the previous needs assessment)
- Health Behaviors (ranked 61st, was ranked 50th at the time of the previous needs assessment)
- Clinical Care (ranked 61st, was ranked 53rd at the time of the previous needs assessment)
- Quality of Life (ranked 51st, was ranked the same at the time of the last needs assessment)
- Length of Life (ranked 63rd, was ranked 70th at the time of the last needs assessment)



Clinical Care and Health Behaviors both are an urgent area for Cross County to improve. Both factors declined rather than improve since the last needs assessment. This information shows that there are opportunities for the Hospital to take positive steps toward improving the community's health.

# **Health Care Resources**

The availability of health resources is a critical component to the health of a community's residents and a measure of the soundness of the area's health care delivery system. An adequate number of health care facilities and health care providers is vital for sustaining a community's health status. Fewer health care facilities and health care providers can impact the timely delivery of services. A limited supply of health resources, especially providers, results in the limited capacity of the health care delivery system to absorb charity and indigent care, as there are fewer providers upon which to distribute the burden of indigent care. This section will address the availability of health care resources to the residents of Cross County.

# Acute Care Hospitals

The Hospital receives a lot of assistant from nearby health care providers for Cross County. However, while critical access hospitals such as the Hospital provide essential health care services for a variety of conditions, they are not designed or intended to handle every circumstance that may arise. In order to allow the Hospital to focus on providing care for common conditions, it is important that there are acute care hospitals nearby to handle cases involving longer inpatient stays or more complicated medical problems. Cross County residents mainly utilize acute care hospitals located in Memphis Tennessee, and Jonesboro, Arkansas, including St. Bernards Medical Center, a related organization to the Hospital. Both cities are about one hour's drive from Cross County.

### Other Health Care Resources

Besides the Hospital, Cross County residents benefit from many other health care resources:

**Primary Care Providers** – Cross County has seven primary care physicians, including one pediatrician who primarily serves Cross County. There are also two registered nurse practitioners who provide Primary Care.

**ARCare Clinics** – Cross County has four family practice clinics associated with ARCare. These clinics help to ensure that Cross County residents are able to access affordable health care, regardless of their financial situation.

*Area Nursing Homes* – There are two nursing homes in Cross County. They provide residential, medical and rehabilitative services to the elderly and disabled in the community.

Cross County Health Unit – The Cross County Health Unit exists to promote and protect the public's health. The local health units provide services including WIC, family planning, prenatal care, immunizations, communicable disease follow-up, sexually transmitted disease and HIV testing, tuberculosis testing and treatment, breast care and cervical cytology follow-up, environmental services, home health and personal care services.

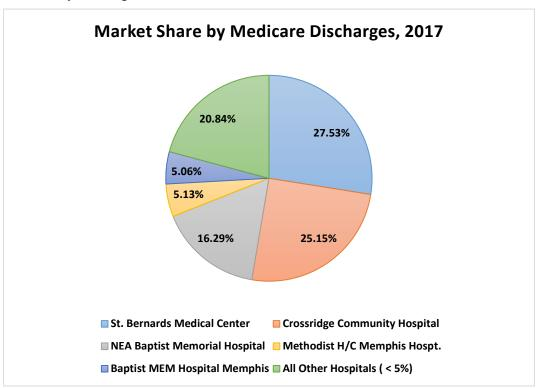
### Medical Center Market Share

The market share of a hospital relative to that of its competitors may be based largely on the services required by patients and the availability of those services at each facility. For this study, the market share of the Hospital was considered based on the type of services required by those patients in the community.



The ability to attain a certain relative market share (percentage) of the community varies based on a number of factors, including the services provided, geographical location and accessibility of each competing facility.

The chart below presents the relative market share of each hospital that had discharges of residents from the community (Cross County). This table presents an analysis of data for the most currently available year, showing the percentage of total Medicare discharges from each hospital. This information provides an idea of summary market share as well as the outmigration of patients from the community. For 2019, the Hospital maintained approximately 25% of all discharges from the community with St. Bernards Medical Center capturing about 28%, NEA Baptist capturing around 16% of all discharges, Methodist H/C Memphis Hospital capturing about 5%, and Baptist MEM Hospital Memphis capturing about 5%. The remaining 21% percent of discharges is made up of numerous hospitals, each with less than 5% of the total community discharges.



Because Arkansas law prohibits the Arkansas Department of Health from providing hospital-specific discharge information, the data in the chart above was estimated based on Medicare discharges by zip code and hospital, which is available from the Centers for Medicare & Medicaid Services.

# **Key Interviewees**

Speaking with key interviewees (community stakeholders that represent the broad interest of the community with knowledge of or expertise in public health) is a technique employed to assess public perceptions of the county's health status and unmet needs. These interviews are intended to ascertain opinions among individuals likely to be knowledgeable about the community and influential over the opinions of others about health concerns in the community. Key interviewees included the Cross County health department director, as well as individuals who are knowledgeable about populations within the community whose health and quality of life may not be as good as others, such as representatives of



organizations serving the poor. Additional community stakeholders, such as local government and business leaders, were also interviewed.

# Methodology

Dialogues with key interviewees were conducted from May 2019, through August of 2019. Interviewees were determined based on their specialized knowledge or expertise in public health or their involvement with underserved and minority populations.

All interviews were conducted by Hospital personnel using a standard questionnaire. A copy of the interview instrument is included in Appendix A. A summary of their opinions is reported without judging the truthfulness or accuracy of their remarks. Community leaders provided comments on the following issues:

- Health and quality of life for residents of the community
- Barriers to improving health and quality of life for residents of the community
- Opinions regarding the important health issues that affect community residents and the types of services that are important for addressing these issues
- Delineation of the most important health care issues or services discussed and actions necessary for addressing those issues

Interview data was initially recorded in narrative form. Interviewees were assured that personal identifiers such as name or organizational affiliations would not be connected in any way to the information presented in this report.

This technique does not provide a quantitative analysis of the leaders' opinions, but reveals community input for some of the factors affecting the views and sentiments about overall health and quality of life within the community.

# Key Interviewee Interview Results

As stated earlier, the interview questions for each key interviewee were identical. The questions on the interview instrument are grouped into four major categories for discussion:

- 1. General opinions regarding health and quality of life in the community
- 2. Underserved populations and communities of need
- 3. Barriers
- 4. Most important health and quality of life issues

While many issues were raised during the interviews, a few items stood out as being mentioned consistently by nearly all of the interviewees. These issues are summarized below:

• On average, the interviewees were optimistic about the health status of the community. On a scale of 1 to 10, the interviewees rated the quality of life in the community an average of 6.7. Of the 26 interviews, 11, or 42%, felt that quality of life in the community had improved over the last three years, while 10, or 38%, felt it had stayed the same and 5, or 19%, felt that it had declined.



- The majority of the interviewees stated that the quality of life in the community had improved: the main comments provided noted that this was related to having more access to health services and the expansion of younger doctors that has evolved in the area over the last three years.
- The majority of the interviewees noted that affordable and available health care, good schools, and having a clean and safe environment were the main causes of the quality of life either staying the same, declining or improving in their community.
- On average, 81% of the interviewees stated that low income was the main reason their health and quality of life had been negatively affected.
- The other major contributing factors to poor health in the community noted by the key interviewees were poor eating habits, alcohol and drug abuse.
- The major health and quality of life issues noted by the key interviewees were diabetes, obesity, cancer, tobacco use and heart disease.

# **Evaluation of Response to 2016 Community Health Needs Assessment**

The Hospital prepared an implementation strategy in response to the needs identified in its August 2016 needs assessment. A listing of those needs, along with steps taken by the Hospital to address them, is below:

#### Obesity

- o The Hospital provides free lipid panels, blood pressure and glucose screenings in Wynne and the five surrounding communities in Cross County every February. Included in these screenings are one-on-one health education sessions with a certified health education specialist. Community members are referred if blood results are out of the normal range. Approximately 500 Cross County residents are served annually.
- o CrossRidge partners with Wynne Intermediate School for the "Let's Go!" 5210 Prevention Program. This school intervention focuses on nutrition, limiting hours of screen time, exercising and reducing sugary drinks. The program hopes to improve health behaviors at an early age, which will in turn reduce the incidence of later heart disease.

#### Diabetes

- o The Hospital partners with its parent health care provider, St. Bernards Medical Center, to refer local diabetes patients to their Certified Diabetes Educators in order to educate newly diagnosed and poorly controlled diabetes patients on lifestyle and medication.
- o The Hospital offers a diabetes exercise class three days per week with a certified personal trainer.
- o The Hospital offers diabetes and glucose screening to help with the early diagnosis and, therefore, control of diabetes.
- Access to clinics and primary care physicians
  - The Hospital provides on-site free lipid panels, blood pressure and glucose screenings in Wynne and the five rural surrounding communities in Cross County every February to increase access to care.
  - The number of primary care physicians has increased by two since 2016, which greatly improves the physician/total population ratio in Cross County.



o St. Bernards CrossRidge offers numerous specialty clinics to help meet health care needs.

# • Heart Disease

- o The Hospital provides free lipid panels, blood pressure and glucose screenings in Wynne and the five surrounding communities in Cross County every February.
- The Hospital partners with Wynne Intermediate School for the "Let's Go!" 5210 Prevention Program. This school intervention focuses on nutrition, limiting hours of screen time, exercising and reducing sugary drinks. The program hopes to improve health behaviors at an early age, which will in turn reduce the incidence of later heart disease.

#### Senior Care

The Hospital has many services that target better health and access to health care for seniors. 12-seat on-site dialysis, more than 15 specialty clinics, diabetes exercise program, home health, physical therapy outpatient, home health and inpatient services, digital mammography, emergency room services available 24/7, and home meal delivery.

#### • Health education

o The Hospital provides education to patients regarding healthy lifestyle choices as part of its mission.

#### Tobacco Use

o The Hospital provides tobacco cessation and advice to all Hospital patients who are current users. They are also encouraged to utilized state resources, such at the Quit Line, to aid in permanent cessation efforts.

# • Children in poverty

- There are many programs in our community designed to meet the needs of children in poverty. The Hospital participates in the annual community-wide Backpack Back to school event, children's diabetes walk, health fairs at the local Boys and Girls Club and any other events designed to meet the needs of our children.
- o The Hospital consistently supports the local 363 backpack/food program for children.
- o The Hospital serves all people, at all times. The Hospital's mission is provide Christ-like healing and aim's to fulfill this mission in serving everyone in the community.

Because population health data takes time to become publicly available, it is difficult to quantitatively assess the impact of actions taken by the Hospital in response to the previous needs assessment. However, there are indications that the Hospital's efforts are having a positive effect on the health of the community. For example, the number of uninsured patient encounters at the Hospital dropped 50% as discussed on Page 5 of this needs assessment. The Hospital believes that as it continues to work to meet the health needs of the community, further gains will be made in these and other areas where a need has been identified.

# **Identification and Prioritization of Health Needs**

Based on a review of the data gathered during this assessment, factors as well as surveys and interviews were conducted to identify numerous health needs. These needs were prioritized and evaluated to determine which were significant to the community. The criteria included the numbers of persons



affected, the seriousness of the issue, whether the health need particularly affected persons that were children, adults, or seniors, and what needs to be done to address these issues.

As a result, the following list of significant health and quality of life issues were identified:

- 1. Obesity
- 2. Diabetes
- 3. Heart disease
- 4. Cancer
- 7. Stroke

Other health and quality of life issues include:

- 1. Health education
- 2. Drug abuse

The Hospital will develop an updated implementation strategy to address the needs identified during the community health needs assessment. This assessment will be made publicly available on the Hospital's website. Public comments on this assessment may be directed to the Hospital's management at 310 South Falls Boulevard, Wynne, Arkansas 72396.



# **APPENDICES**



# APPENDIX A KEY INTERVIEWEE QUESTIONNAIRE



# Q1 Contact Information

- Name
- Company
- Address
- City/Town
- Zip/Postal Code
- Email Address
- Q2 which county do you live in?
- Q3 How many years have you working in your current position?
- Q4 On a scale of 1 to 10, with 1 being the lowest and 10 being highest, how would you rate health and quality of life in your area?
- Q5 In your opinion, has health and quality of life changed over the past few years?
- Q6 Based on your answer in question 5, what are your reasons got choosing that answer?
- Q7 What other factors have contributed to the improvement, staying the same, or decline of the health and quality of life in your country?
- Q8 Are there people or groups of people in your county whose health and quality of life may not be as good as others? Please select from the options below.
  - Children
  - Adults
  - Seniors
  - Specific ethnic or age groups, please specify
- Q9 Based on your answers in question 8, what are the reasons you feel their health and quality of life has been affected?
- Q10 In your opinion, what are the most critical health and quality of life issues in your county?
- Q11 Based on your answers in question 10, what needs to be done to address these issues?
- Q12 Is there anyone else that you would recommend that we interview?

# APPENDIX B SOURCES



# Sources

Total Population by County and Development District Projections. <a href="http://iea.ualr.edu/GregProjectionV2010/Total">http://iea.ualr.edu/GregProjectionV2010/Total</a> POP summary.xls>.

U.S. Census Bureau. American Community Survey. 2009–13. Source geography: Tract

U.S. Department of Labor: Bureau of Labor Statistics. 2015-September. Source geography: County

CARES Engagement Network, engagementnetwork.org/assessment/. <a href="https://engagementnetwork.org/assessment/">https://engagementnetwork.org/assessment/</a>

2014–2019 Cost Report Data. Online Medicare Cost Report Worksheets and Data Sets. <a href="http://www.costreportdata.com/index.php">http://www.costreportdata.com/index.php</a>.

HealthyPeople.gov. 2011. U.S. Department of Health and Human Services. 30 Nov. 2011 <a href="http://www.healthypeople.gov/">http://www.healthypeople.gov/</a>.

"Index." CMS.gov Centers for Medicare & Medicaid Services, 4 Sept. 2018 <a href="https://www.cms.gov/">www.cms.gov/></a>